

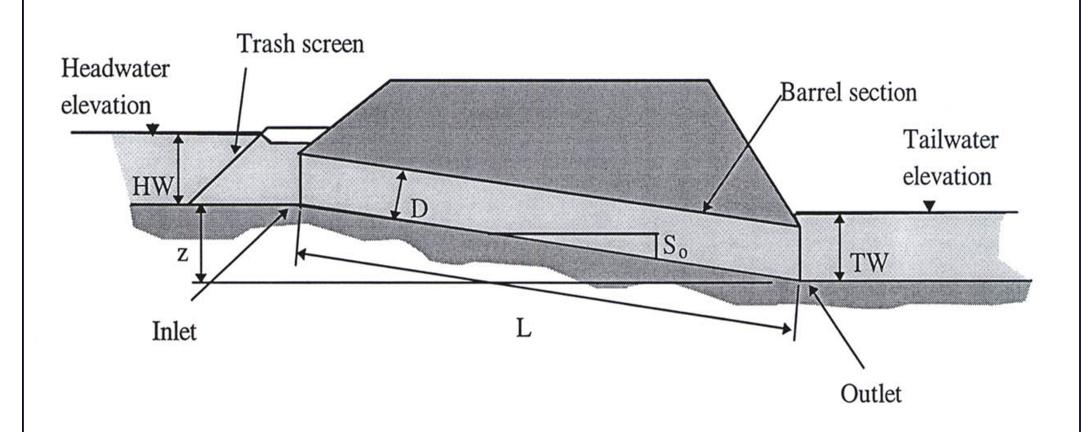


Introduction to culverts

Steven Wade, HR Wallingford



Main features of a culvert






Step 0:

Don't use a culvert!




Would you culvert this stream?





Or this one?






Step 1:

Make it big enough!

Q + 20%?







Step 2: No trash screen, unless essential










Step 3:

Set invert low, but not too low







Step 4:

No bends, steps, or changes of cross section



Step 5:

Design for low flows, as well as high flows



Step 6: Consider:

- > Materials
- > Construction method
- > Operation
- > Maintenance
- > Environment
- > Wildlife
- > Safety
- > Cost





Any questions?

HR Wallingford Howbery Park, Wallingford, Oxfordshire OX10 8BA, United Kingdom

tel +44 (0)1491 835381 fax +44 (0)1491 832233 email info@hrwallingford.com